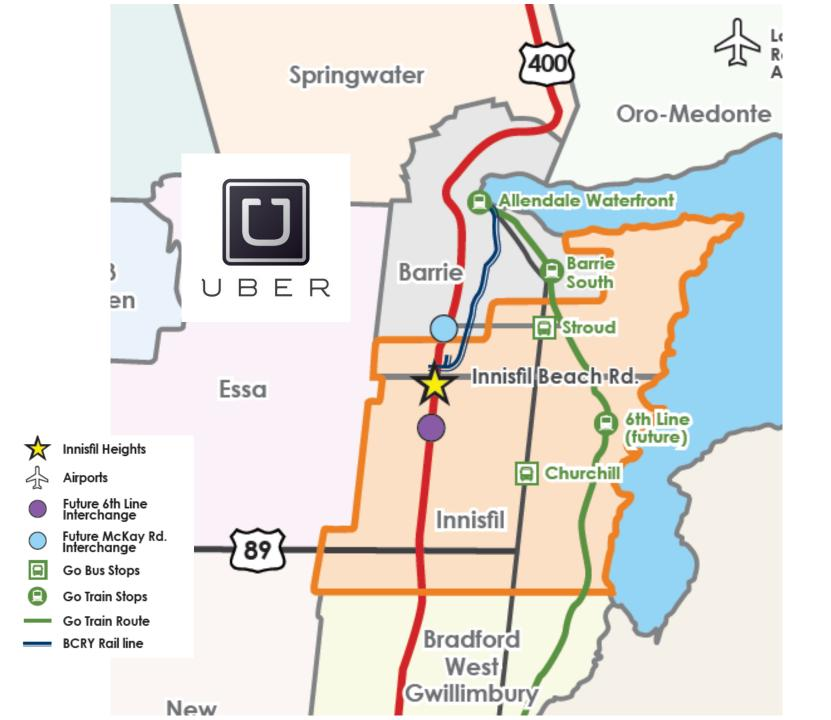
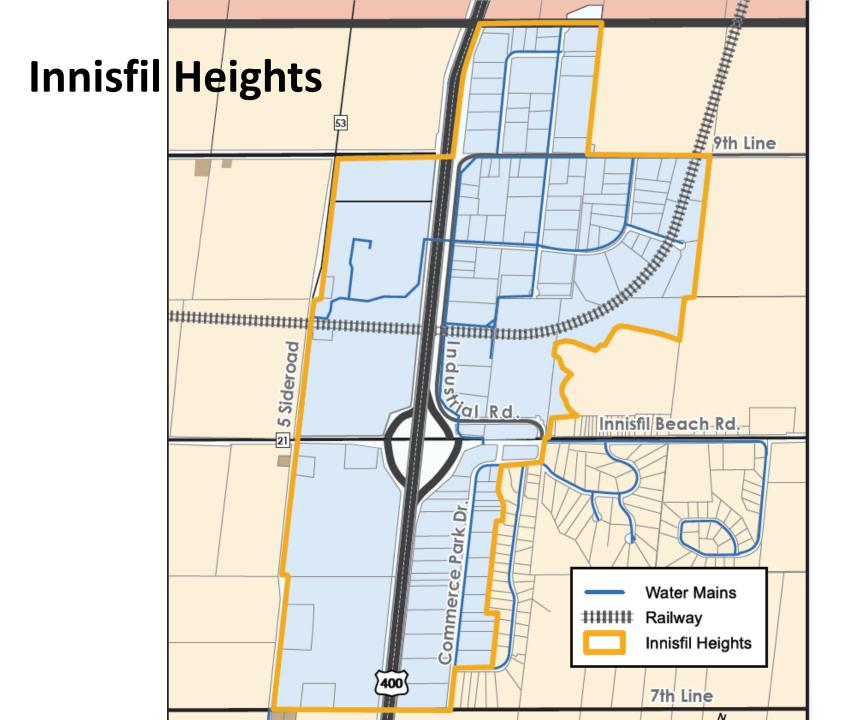
Stimulating Businesses & Jobs in a Urbanizing Communities: Innisfil as a Case Study

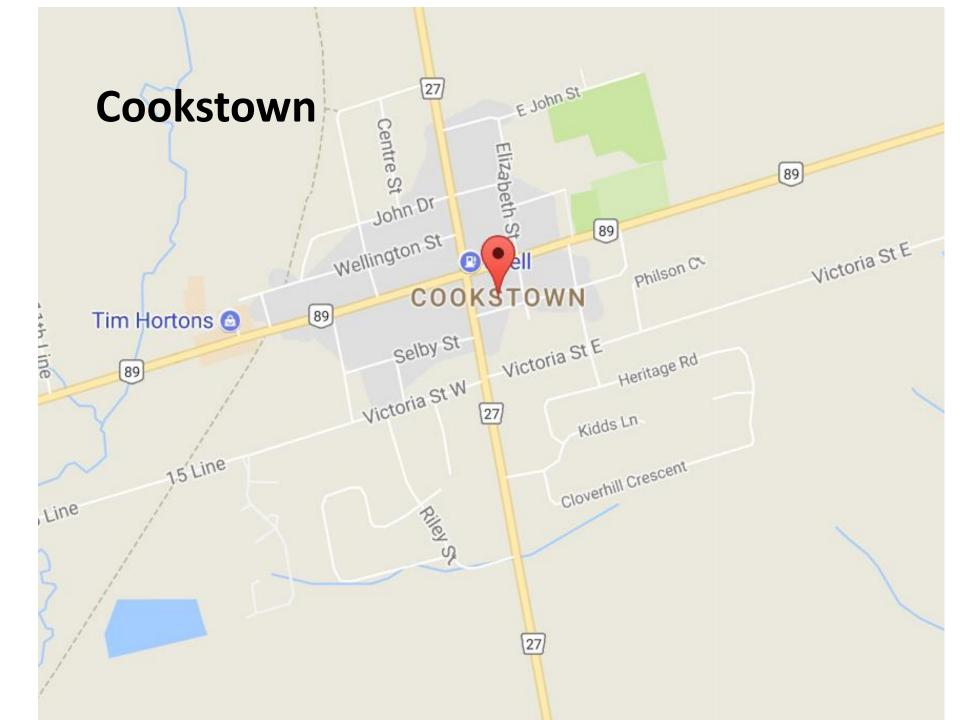
Jason Reynar Tim Cane Dan Taylor

November 2, 2017














By the Numbers

INNISFIL - PERMANENT POPULATION FORECAST (1, 2)

	2014	2018	2021	2026	2031
ALCONA PRIMARY MARKET					
Population	18,400	21,200	23,800	27,750	31,400
Average Annual Growth		700	867	790	730
Average Annual Growth %		3.8%	4.1%	3.3%	2.6%
OTHER INNISFIL					
Population	17,200	18,050	19,000	23,500	29,100
Average Annual Growth		213	317	900	1,120
Average Annual Growth %		1.2%	1.8%	4.7%	4.8%
TOTAL STUDY AREA					
Population	35,600	39,250	42,800	51,250	60,500
Average Annual Growth		913	1,183	1,690	1,850
Average Annual Growth %		2.6%	3.0%	3.9%	3.6%

Source: TATE ECONOMIC RESEARCH INC.

¹⁾ Forecasts based on a review of the Census of Canada; application from the Town Department of Planning Services and population forecasts obtained from the Hemson Consulting Ltd. report, "Town of Innisfil, Development Charges Background Study" February, 2014.

²⁾ 2031 population level includes 56,000 people allocated to the Town by the Growth Plan plus 4,500 people allocated to the Sleeping Lion settlement area in Alcona South by OMB decision.



Demographics



Innisfil boasts a rapidly growing population, with 17.3% growth over the past ten years. The age profile of the town's residents is similar to the province - the same average age of 42 and a slightly higher median age. The majority of the town's residents reach post secondary education, with college as the most common level. Less residents in Innisfil change residence compared to Ontario, and for those who do, they move mostly within the province.

Highest Education Level



All data sourced from Manifold SuperDemographics



* by labour force employment

All data sourced from Manifold SuperDemographics unless otherwise specified.

Strategic Plans

Mission

The Town of Innisfil is a cohesive, caring, socially diverse municipality that values friendship, fun, cooperation and community spirit. We embrace a quality of life that celebrates a small-town feel and cottage lifestyle while offering a central location, comprehensive services and ease of accessibility. We are a community that is easy to get to and hard to leave.

Strategic Plans

Community

• Grow

- Plan for Smart Growth
- Develop our Community
- Promote Economic Development

Connect

- Create Transportation Options
- Promote Access to Health Services
- Create Opportunities for Youth
- Enhance Culture Programs
- Grow Recreational Opportunities
- Promote Tourism

Sustain

- Enhance Partnerships
- Support Financial, Infrastructure, Community, and Environmental Sustainability

Corporate

- Lead
 - Enhance Customer Service
 Delivery
 - Evolve our Culture
 - Improve Collaboration & Coordination
 - Develop our People
- Manage
 - Enhance Corporate
 Performance, Financial
 Practices & Our Systems
 - Improve our Processes & Project Management

'Push and Pull'

- Land use planning vs. economic development
- Community vision vs. community expectation
- Role of Place Making

Starting Point for Planning

- Place Making
- Complete community
- Planning Horizon
- Facilitation not bureaucracy



Peeling the Planning Onion

- Provincial Policy Statement
- Lake Simcoe Protection Plan
- Provincial Growth Plan
- County Official Plan
- Our Place

Provincial Growth Plan

- Simcoe County uniquely identified
 The 'wild west north'
- 2031 = 56,000 residents & 13,100 jobs
- County land budget
- 14 year planning horizon
- Impacts on Our Place & daily decisions

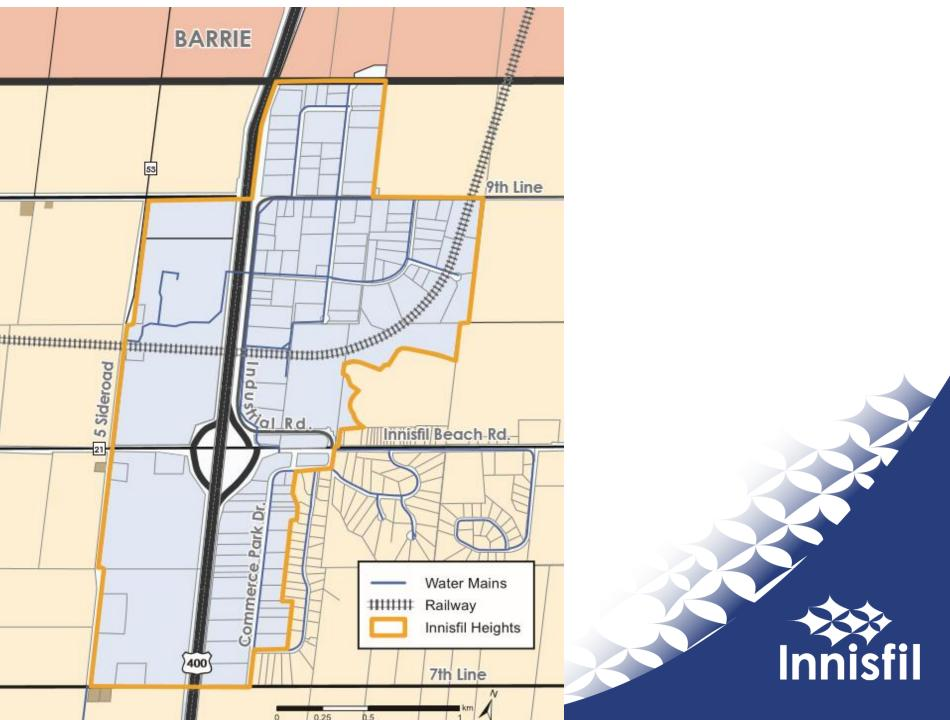




'Our' Jobs

- "Strategic Settlement Employment Area"
- Specific policy uses, size
- job here vs. job there
- Impacts on complete community

 Commercial implications
- Planning for competitive advantage



Our Future Challenges

- Rate of change
- Relentless population growth
- Finite land supply/agricultural resources
- Policy shifts
- Continued increase in sophistication and complexities in planning
- Community engagement/expectations



Economic Development



















Lorem ipsum dolor sit amet, consectetur adipisicing elit, sed do eiusmod tempor incididunt ut labore et dolore magna aliqua. Ut enim ad minim veniam, quis nostrud exercitation ullamco laboris nisi ut aliquip ex ea commodo consequat.







START UP & DEVELOPMENT

KEYWORDS WITH ICONS







Key Takeaways – Retail Sector Report

- Residents leave Innisfil to do 70% of their shopping (Approx. \$200 million)
- Residents generate sufficient expenditure to support a variety of local retail uses
- Demand for 1 million sqft of additional retail in Alcona by 2021, 1.6 million sqft by 2031